

Certification & Compliance Division EPA HD In-Use Testing Team:

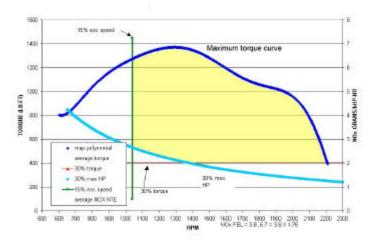
Emmet Arndt, Leo Breton, Bob Montgomery, & Larry Oeler

## Not To Exceed (NTE) Emissions During EPA Marathon Testing

GRPE Off-Cycle Informal Working Group Tuesday, September 13, 2005

## EPAs HD In-Use Compliance Program Background

- First ever Federal program to measure emissions while trucks in actual real world operation
- Program started in 2001
- Portable testing equipment
  - ROVER system developed by EPA



- Not-To-Exceed (NTE) test procedure
  - Covers broad range of real world operating conditions
  - Enables engine to be tested in trucks on the road
  - Required by consent decrees, 2007 regulations

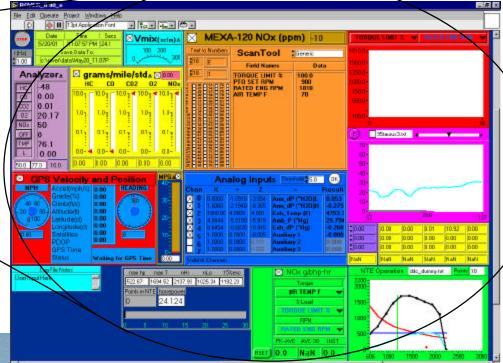
## **Test Trucks**


 Trucks are outfitted with ROVER, then tested during actual in-use service or other driving typical of normal operation



- Trucks limited to engines with Engine Control Modules that broadcast speed & torque (in percent load or lb-ft) data
- Source of trucks: Private companies, government agencies, truck rental companies, and private individuals.
- NOx results compared to NTE limits
- U. S. Army's Aberdeen Test Center (ATC) sets up ROVER and conducts testing through an Interagency Agreement with EPA









U.S. Environmental Protection Agency's Real-time On-road Vehicle Emissions Reporter

## History of the EPA In-Use Test Program

 In 2001, one truck per engine family was tested to canvass the fleet

 Since then, program has expanded to included repeat testing of same family and longer term testing during marathon runs from Aberdeen, MD

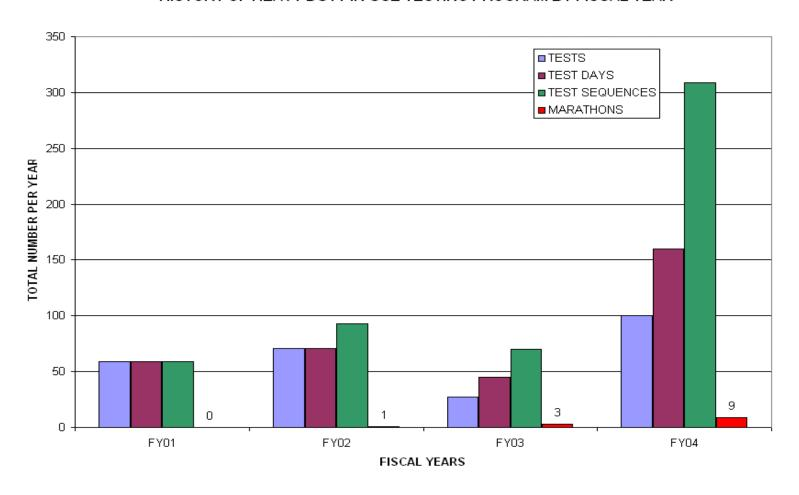
to/from Denver, CO

 Chart shows growth of program over time

 Limited pilot tests performed on NR equipment each year.



#### HISTORY OF HEAVY DUTY IN-USE TESTING PROGRAM BY FISCAL YEAR



## Today's Presentation

- Today will present test results from a loop near Aberdeen, MD and same truck on a Marathon test run
- Will look at variety of issues to show why Agency likes this type of testing and feels it is a powerful tool
  - Background information/pictures (typical)
  - NTE NOx results in variety of formats
  - General NOx results, BSFC, MPG, others

## Marathon Testing

- Used ROVER system gaseous pollutant concentrations, exhaust flow, & engine ECM give mass emissions, GPM, & G/bhp-hr, NOx NTE
- Manufacturer-supplied torque map & ECM-out % torque used to estimate torque
- NOx from Horiba Mexa model 120
- Data analyzed and recorded once per second
- No PM measured

## Marathon Analysis

- Sampling periods include engine idling
- Some data deleted due to analyzer sample line freeze-ups
- NOx NTE values based on <u>standard 30 second</u> rolling average periods, with no carve-outs or deficiencies applied
- The following parameters calculated based on totals of <u>one-second in-zone</u> operation periods:
  - NTE zone grams
  - grams/mile
  - grams/bhp-hr
  - % time in/out NTE

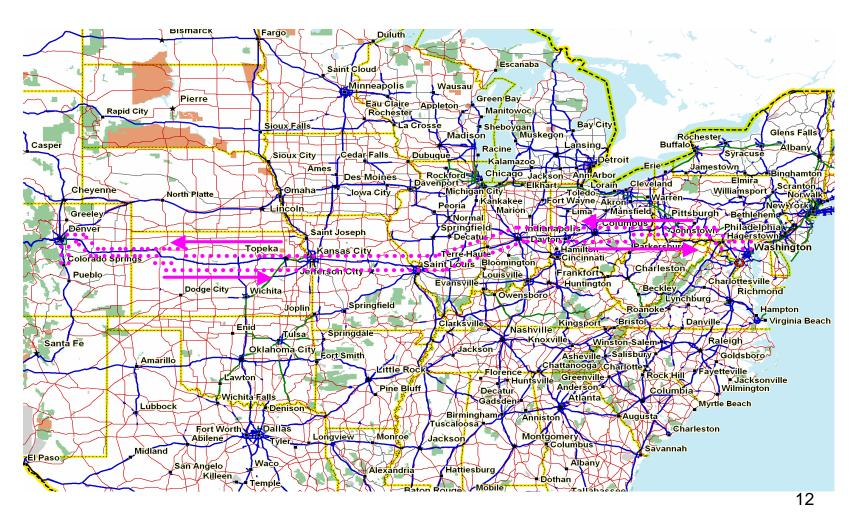
# Marathon, Test Truck and Trailer Description

- MY 04 diesel engine, approximately 12 liter displacement
- Class 8, tandem axle, 80,000 lb. GVWR
- Total tractor + trailer weight = 60,000 lbs.
- 10 speed manual transmission
- 5 inch diameter single exhaust pipe
- Starting odometer 877 miles

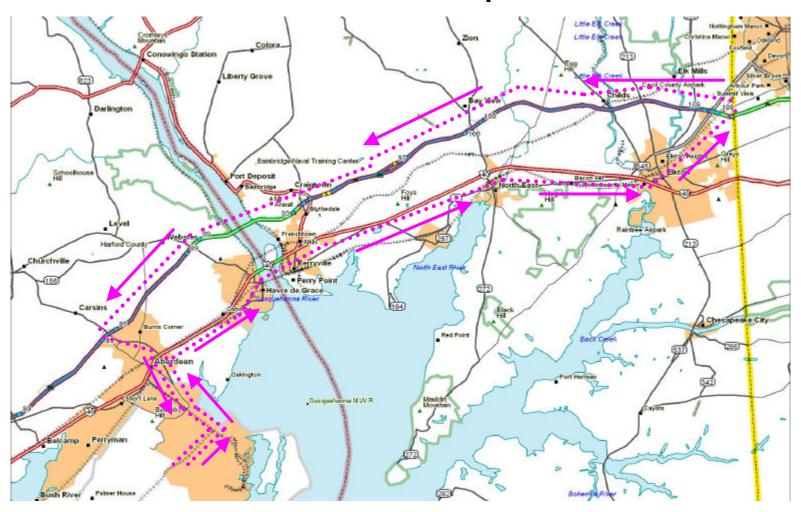
### Description of Heavy Duty In-use Test Routes

	APG Loop	Marathon Route	
Type of route	Maryland - Local	Aberdeen, MD to Denver, CO area and return	
Traffic conditions	Mixed city & expressway	Mostly expressway	
Roundtrip distance & time	68 miles, 2.5 hours	3500 miles, 67 hours	
Average speed	31 miles per hour	54 miles per hour	
Dates	Jan 23, 2004 & Feb 2, 2004	Jan 26 – Jan 31, 2004	

### Marathon #8 Route



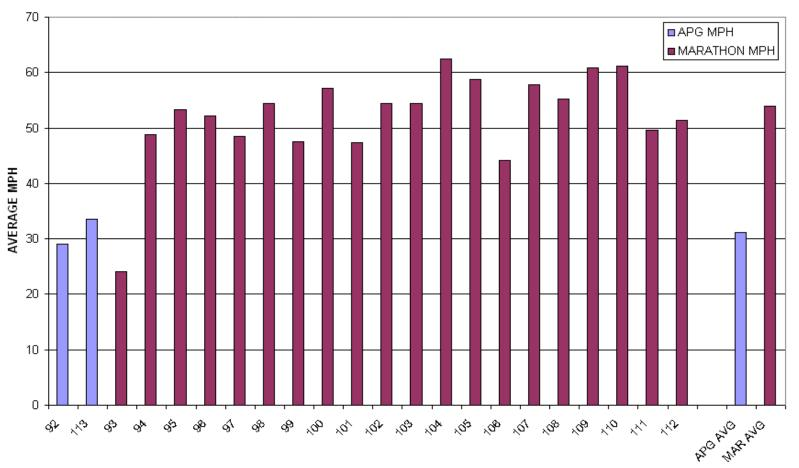
## **APG Loop**





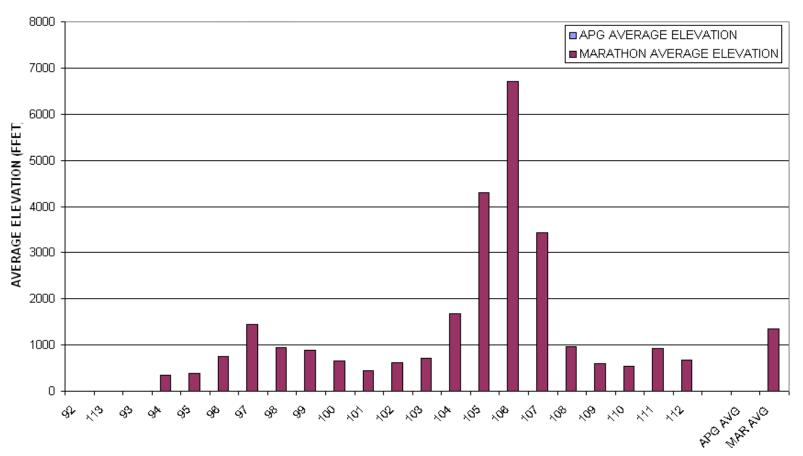


#### APG LOOP AND MARATHON - TEST SEGMENT AVERAGE MILES PER HOUR (MPH)

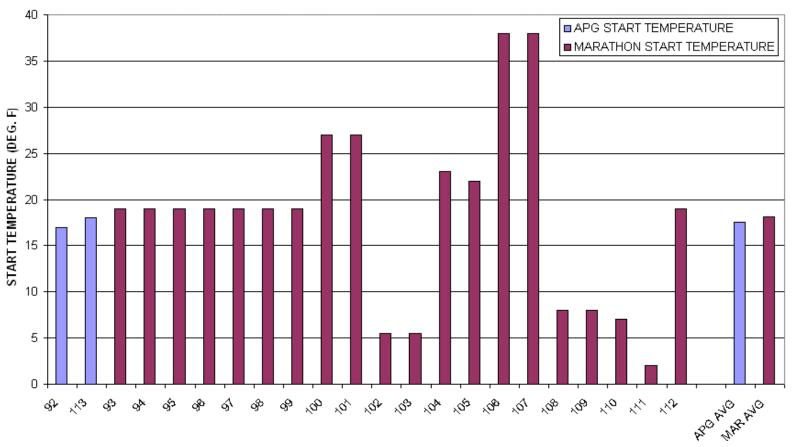


**FY04 TEST SEGMENT NUMBER** 

#### APG LOOP AND MARATHON - TEST SEGMENT AVERAGE ELEVATION (FEET)



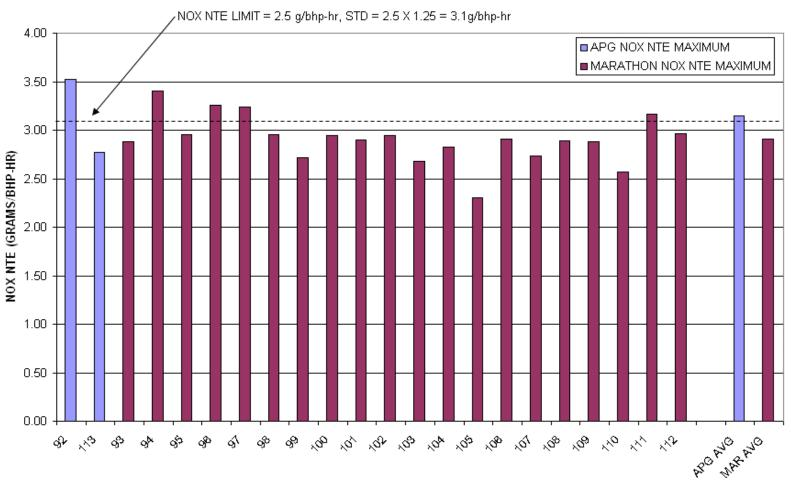
#### APG LOOP AND MARATHON - TEST SEGMENT START TEMPERATURE (DEG. F)



## Start Location for Test Segment

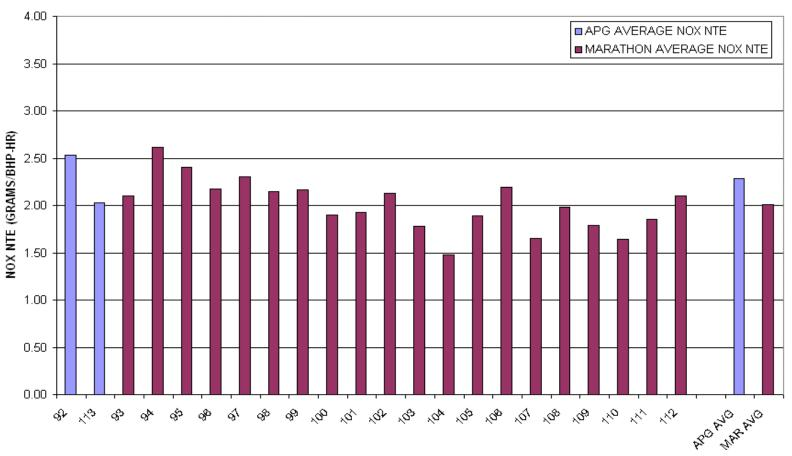
Sgmnt #	Start Location	# (cont.)	Start Location
92	APG, MD	102	St. Louis, MO
113	APG, MD	103	Fulton, MO
93	APG, MD	104	Lawrence, KN
94	Baltimore, MD	105	Colby, KN
95	Hagerstown, MD	106	Limon, CO
96	Big Springs, MD	107	CO. Springs, CO
97	Breezewood, PA	108	Abilene, KN
98	Yeager, PA	109	Blue Springs,MO
99	New Libson, OH	110	Greenville, IL
100	Indianapolis, IN	111	Indianapolis, IN
101	State Line IL/IN	112	Somerset, PA 19

#### APG LOOP AND MARATHON - TEST SEGMENT MAXIMUM NOX NTE

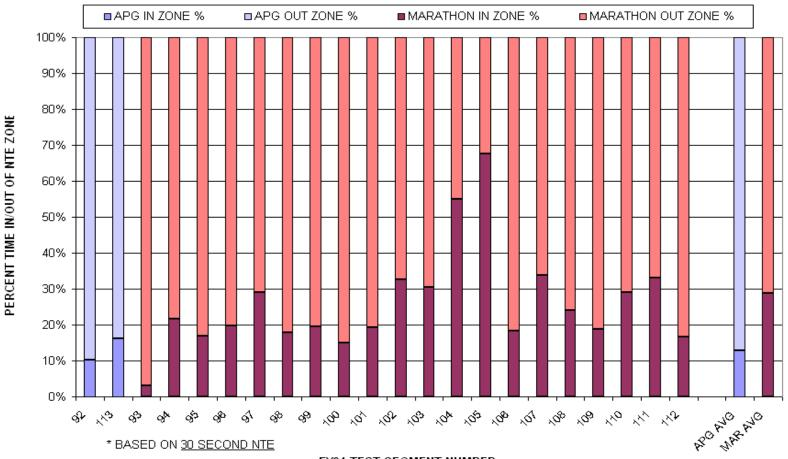


**FY04 TEST SEGMENT NUMBER** 

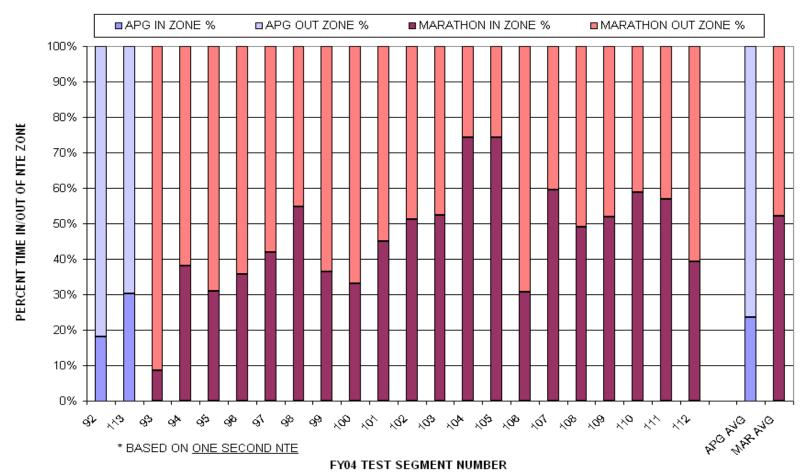
#### APG LOOP AND MARATHON - TEST SEGMENT AVERAGE NOX NTE



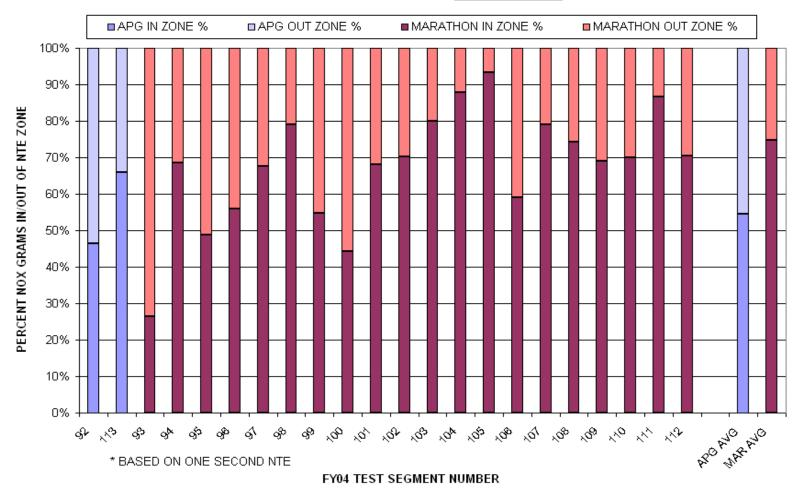
#### APG LOOP AND MARATHON - TEST SEGMENT % TIME IN & OUT OF NTE ZONE (30 SEC.)\*



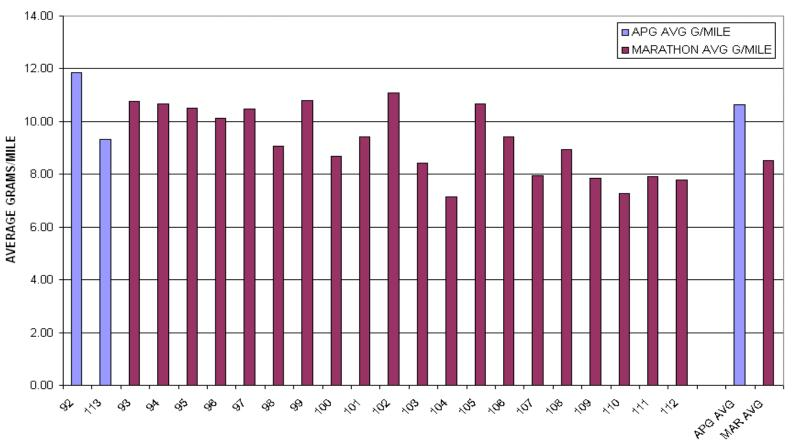
#### APG LOOP AND MARATHON - TEST SEGMENT % TIME IN & OUT OF NTE ZONE (1 SEC.)\*



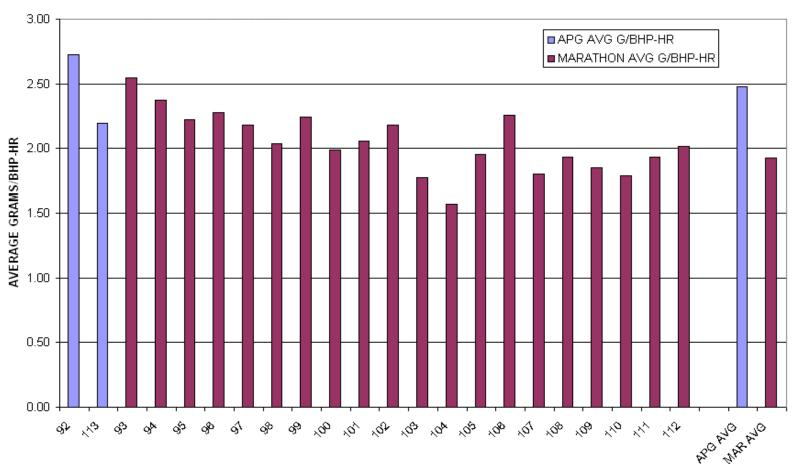
#### APG LOOP AND MARATHON - TEST SEGMENT % NOX GRAMS IN & OUT OF NTE ZONE\*



#### APG LOOP AND MARATHON - TEST SEGMENT NOX AVERAGE GRAMS/MILE

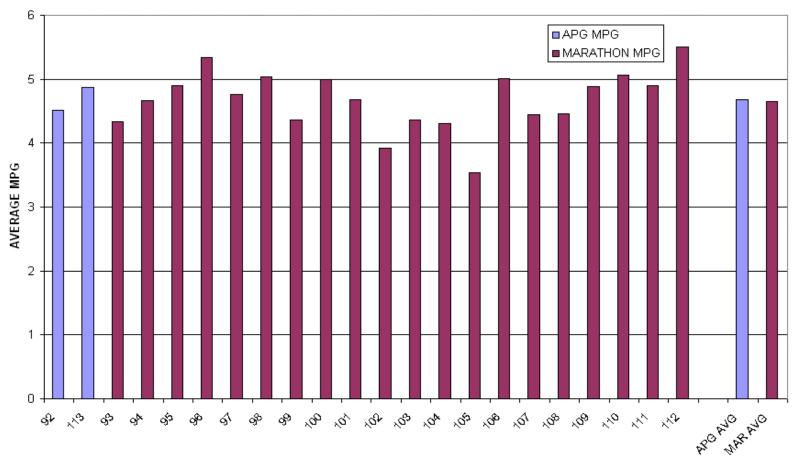


#### APG LOOP AND MARATHON - TEST SEGMENT NOX AVERAGE GRAMS/BHP-HR

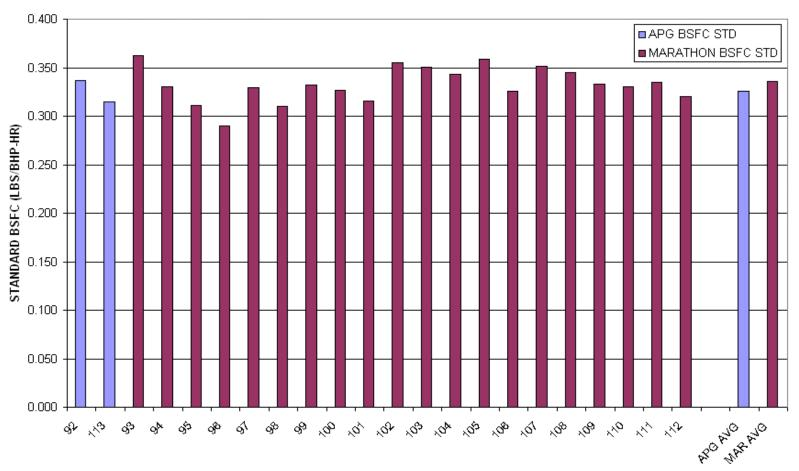


**FY04 TEST SEGMENT NUMBER** 

#### APG LOOP AND MARATHON - TEST SEGMENT AVERAGE MILES PER GALLON (MPG)



#### APG LOOP AND MARATHON - TEST SEGMENT AVERAGE STD BSFC (LBS/BHP-HR)



## Conclusions

- The NOx NTE, both on the APG loop and marathon, rarely exceeded the limit. (less than 9 minutes out of 63.4 hours or 0.2%) - Most segments of the marathon were below the NOx NTE limit.
- The emissions performance of the engine above 5,500 feet was quite good.
- The % of time the engine operated within the NTE zone varied greatly between test segments.
- The NOx grams/mile appeared to decrease over time which might have been due to the break-in of a new engine.
- Marathons provide a wider variations in test conditions: altitude, temperature, humidity, & terrain.

## **Contact Information**

Khesha Jennings, Manager

**Engine Programs Group** 

Jennings.Khesha@epa.gov

202-343-9499

Bob Montgomery, Team Leader

**HD In-Use Testing** 

Montgomery.Bob@epa.gov

202-343-9287